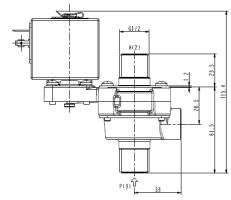
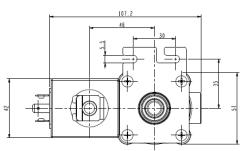


# SOLENOID VALVE - DRY 2/2 - NC (Normally closed) Direct acting - Total isolation G 1/2

D132<sub>V24</sub>









#### **▶** GENERAL FEATURES

Direct acting, total isolation solenoid valve: the actuator is totally isolated from the medium so that the wetted parts are just the body and the diaphragm.

Possibility of disassembling for inspection.

Core duly coated by PTFE(polytetrafluoroethylene) based self lubricating material.

Suitable to shut off liquid and gaseous fluids (verify the compatibility of fluid with materials in contact).

#### **► TECHNICAL FEATURES**

 $\begin{tabular}{llll} \it Maximum allowable pressure (PS) & 2 bar \\ \it Opening time & $\sim 30 ms$ \\ \it Closing time & $\sim 30 ms$ \\ \it Fluid temperature & $-10 ^{\circ} {\rm C} + 90 ^{\circ} {\rm C}$ \\ \end{tabular}$ 

Max viscosity 5°E (~37 cStokes or mm²/s)

### ► MATERIALS IN CONTACT WITH FLUID

Body PPS (see notes)

Sealing FPM

#### ► COIL

Continuous duty ED 100%

Encapsulation material PET (polyethylene terephtalate) fibreglass reinforced

Coil insulation class F (140°C)
Ambient temperature -10°C +60°C

Electric connections DIN 46340 - 3 poles connector (EN175301-803)

Protection degree IP 65 (EN 60529) with plug connector

Voltages DC 12-24V (+10% -5%)

AC 24V/50Hz - 110V/50Hz (120V/60Hz) -

230V/50Hz (+10% -15%)

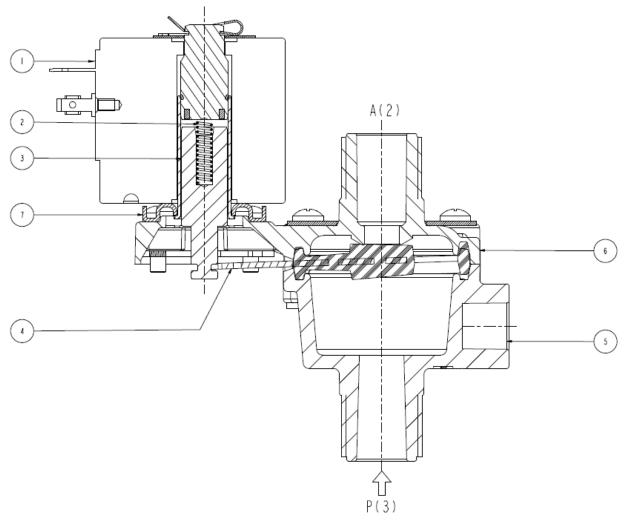
(Other voltages and frequencies on request)

Port size ISO 228	Orifice size (mm)	Differential pressure (bar)						Series and type		Power absorption					
		Δp min	Δр тах				Kv	Series and type		rowei absorption			Sealings	Notes	Weight
			Gases		Liquids		(m <sup>3</sup> /h)	Valve	Coil	AC (VA)		DC	Sealings	ivoles	(kg)
			AC	DC	AC	DC		valve	Coll	Inrush	Holding	(W)			
G 1/2	9	0	1,6	0,25	1,6	0,25	1,6	D132V24	Z130A	44	24	13	FPM	-	0,520

#### **▶** NOTES

- Sealings : FPM = Fluoro-carbon elastomer
- Body: PPS (Polyphenylene-sulfide) fibreglass reinforced, WRAS/KTW and NSF approval

## ► SPARE PARTS



Kit description	Kit P.N.	Consisting of:
Body kit	G2986604	Upper body pos.6 Lower body pos.5
Core kit	G2992801	Core return spring pos.2 Core pos.3
Lever seal	3037301R	Lever seal pos.4
Kit guide pipe assembly	G31523	Guide pipe assembly pos.7 Coil clip
Coil	Z130A	Coil pos. 1

# ► INSTALLATION

- Solenoid valve can be mounted in any position; vertical with coil upwards preferred.
   In case of disassembling for usual maintenance, the fixing screws have to be tightened at 1,5 Nm max torque.
- Maximum driving torque of the pipe fittings for thread connections = 15Nm.