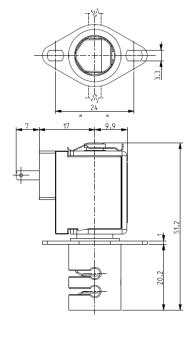
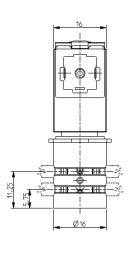


PINCH SOLENOID VALVE 3/2 – NC (Normally closed) – NO (Normally open)







► GENERAL FEATURES

Pinch solenoid valve, suitable to shut off media without producing neither turbulent flows, nor dead spaces.

One tubing is normally closed (NC) while the other one is normally open (NO). High flow rate under the same conditions of internal diameter of different solenoid valves; the system allows a bi-directional through flow. The valves are suitable for soft SILICONE tubings or others, similar as to elasticity and hardness (50 shore A).

The tubing is the only material in contact with the fluid. The tubings are not included in our supply.

►INSTALLATION

Solenoid valve can be mounted in any position.

► MATERIALS

Body Pinching device Internal components Core tube

► COIL Duty

Voltages

Encapsulation material Insulation class Ambient temperature Electric connection Protection degree Anodized aluminum

POM (reinforced acetal copolymer) Stainless steel

Chemically nickel coated brass (Ni-P).

one model of the control of the cont

S305-09 – S305-06: ED 100% S305-07 – S305-08: see note 3. PA (Polyamide) fiberglass reinforced F (155°C)

DIN 46340 with micro plug connector IP 65 (EN 60529) with micro plug connector

12-24V (+10% -5%) (Other voltages on request)

-10°C +60°C

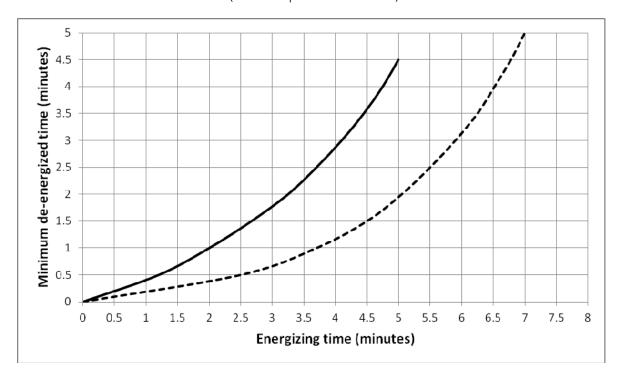
TUBINGS		Tubing minimum wall	Pinching strength	Series and type		Power absorption		Weight
I.D. (mm)	O.D. (mm)	thickness (mm)	(kg)	Valve	Coil	(W)	Notes	(kg)
0,76	1,65	0,4	0,120	S305-09	ZE30A	4	1-2	0,050
1,02	2,16	0,5	0,180	S305-06			1	
1,57	3,18	0,7	0,220	S305-07	ZE30H	8	3	
1,98		0,5	0,180	S305-08	ZE30F	6	3	

NOTE

- If the soft tubings are different from the ones indicated, it's important that the tubing minimum wall thickness is the same as shown in the table.
- In case the tubing is not placed in its seat, the solenoid valve could operate incorrectly.
- 1 For the use of a soft tubing with outside diameter smaller than 2,2mm, it is necessary to install the tubing guide sleeve (drawing K29501).
- 2 Model available on request only: ask for minimum quantity.
- 3 S305-07 and S305-08 with coil for discontinuous duty: see the relative charts overleaf.

COILS FOR DISCONTINUOUS DUTY - LIMIT CONDITIONS OF USE -

(ambient temperature +25°C and Vn)



S305-08 – ZE30F (6W) (max 7 min)

S305-07 – ZE30H (8W) (max 5 min)